HIKVISION

DS-K1T502 Series **Access Control Terminal**

Quick Start Guide

UD29348B-A

Card Series



Scan the QR code to get the user manual for detailed information.

- About this Document

 This Document includes instructions for using and managing the Product. Pictures, charts, images and all other information hereinafter are for description and explanation only.

 The information contained in the Document is subject to change, without notice, due to firmware updates or other reasons. Please find the latest version of the Document at the Hikvision website (https://www.hikvision.com). Unless otherwise agreed, Hangzhou Hikvision Digital Technology Co., Ltd. or its affiliates (hereinafter referred to as "Hikvision") makes no warranties, express or implied.

 Please use the Document with the guidance and assistance of professionals trained in supporting the Product.

About this ProductThis product can only enjoy the after-sales service support in the country or region where the purchase is made.

- Acknowledgment of Intellectual Property Rights

 Hikvision owns the copyrights and/or patents related to the technology embodied in the Products described in this Document, which may include licenses obtained from third parties.

 Any part of the Document, including text, pictures, graphics, etc., belongs to Hikvision. No part of this Document may be excerpted, copied, translated, or modified in whole or in part by any means without written
- HIKVISION and other Hikvision's trademarks and logos are the properties of Hikvision in various
- Other trademarks and logos mentioned are the properties of their respective owners.

- O Other trademarks and logos mentioned are the properties of their respective owners.

 LEGAL DISCLAIMER

 **O TO THE MAXIMUM EXTENT PERMITTED BY APPLICABLE LAW, THIS DOCUMENT AND THE PRODUCT DESCRIBED, WITH ITS HARDWARE, SOFTWARE AND FIRMWARE, ARE PROVIDED "AS IS" AND "WITH ALL FAULTS AND ERRORS". HIKVISION MAKES NO WARRANTIES, EXPRESS OR IMPLED, INCLUDING WITHOUT LIMITATION, MERCHANTABILITY, SATISFACTORY QUALITY, OR FITNESS FOR A PARTICULAR PURPOSE. THE USE OF THE PRODUCT BY YOU IS AT YOUR OWN RISK. IN NO EVENT WILL HIKVISION BE LUBBLE TO YOU FOR ANY SPECIAL, CONSEQUENTIAL, INCIDENTAL, OR INDIRECT DAMAGES, INCLUDING, AMONG OTHERS, DAMAGES FOR LOSS OF BUSINESS PROFITS, BUSINESS INTERRUPTION, OR IOSS OF DATA, CORRUPTION OF SYSTEMS, OR LOSS OF DOCUMENTATION, WHETHER BASED ON BREACH OF CONTRACT, TORT (INCLUDING NEGLIGENCE), PRODUCT LUBBILITY, OR OTHERWISE, IN CONNECTION WITH THE USE OF THE PROSIDICT, EVEN IF HIRVISION HAS BEEN ADVISED OF THE POSSIBILITY OF SUCH DAMAGES OR LOSS.

 **OVO ACKNOWLEDGE THAT THE NATURE OF THE INTERNET PROVIDES FOR INHERENT SECURITY RISKS, AND HIKVISION SHALL NOT TAKE ANY RESPONSIBILITIES FOR ABNORMAL OPERATION, PRIVACY LEAKAGE OR OTHER DAMAGES RESULTING FROM CYBER-ATTACK, VIRCUS INFECTION, OR OTHER INTERNET SECURITY RISKS, HOWEVER, HIKVISION WILL PROVIDE TIME IN TECHNICAL SUPPORT IF REQUIRED.

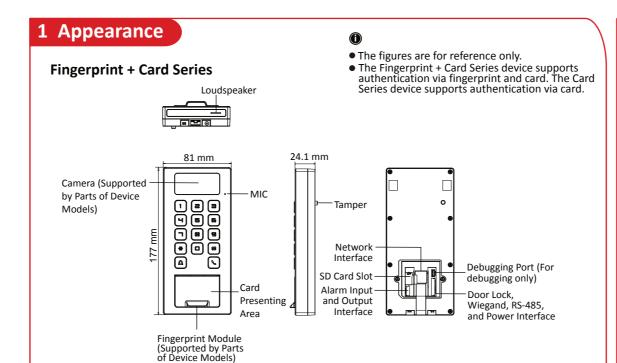
 **OVO ACKNET ON USEN THE PRODUCT IN COMPILANCE WITH ALL APPLICABLE LAWS, AND YOU ARE SOLELY RESPONSIBLE FOR ENSURING THAT YOUR USE CONFORMS TO THE APPLICABLE LAW, SAND YOU ARE SOLELY RESPONSIBLE FOR ENSURING THAT YOUR USE CONFORMS TO THE SPECIAL LAW, SEPCIALLY, YOU ARE SOLELY RESPONSIBLE. FOR ENSURING THAT YOUR USE CONFORMS TO THE SPECIAL BUSINESS.

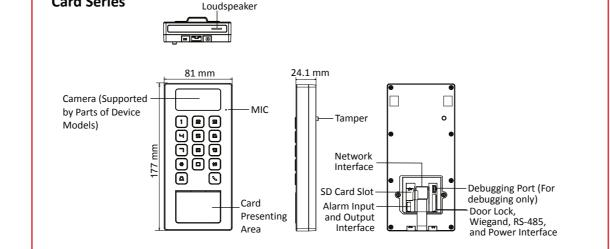
 **IN THE EVENT OF ANY CONFLICTS BETWEEN THIS DOCUMENT AND THE ROPHIC PRODUCT TO ANY PROHIBITED END CONFORMS TO THE APPLICABLE LAW, AND YOU ARE SOLELY PRODUCT TO FRIED PRODUCT TO THE PROPOLOTY TO PRODUCT TO THE PROPOLOTY TO PROPOLOTY THE DEVELOPMENT OR PRODUCT TO THE PROPOLOTY OF CHANCE OF THE PROPOLOTY TO PROPOLOTY THE DEVELOPMENT OF PROPOLOTY TO PROPOLO

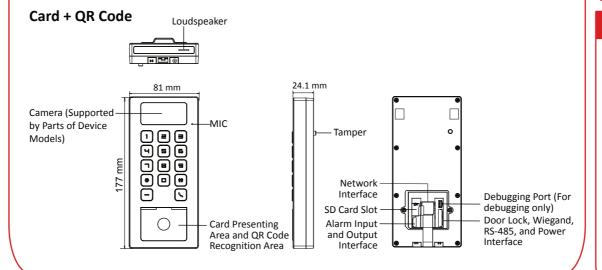
- Data Protection
 To protect data, the development of Hikvision Products incorporates privacy by design principles. For example, for Products with facial recognition features, biometrics data is stored in your Products with encryption method; for fingerprint Products, only fingerprint template will be saved, which is impossible to reconstruct a fingerprint
- in mage.

 As a data controller/processor, you may process personal data, including collection, storage, use, processing, disclosure, deletion, etc. You are advised to pay attention to and comply with applicable laws and regulations related to the protection of personal data, including without limitation, conducting security controls to safeguard personal data, such as, implementing reasonable administrative and physical security controls, conduct periodic reviews and the assessments of the effectiveness of your security controls.


© Hangzhou Hikvision Digital Technology Co., Ltd. All rights reserved.







2 Keypad



Keypad Name	Description
Number	0 to 9 digits. You can enter the number when
	authenticating or calling room.
	Hold 5 to enable device hotspot. You can use mobile phone
	to connect the hotspot and login the mobile web to
	configure.
*	Clear all entered contents.
#	Confirm the entered contents.
000	Doorbell
0	Call button. You can enter a room number and press the
	key to call. Or call the administrator or specified romm by
_	pressing the key directly (configuration is needed).

3 Environment Instruction

Installation Environment:

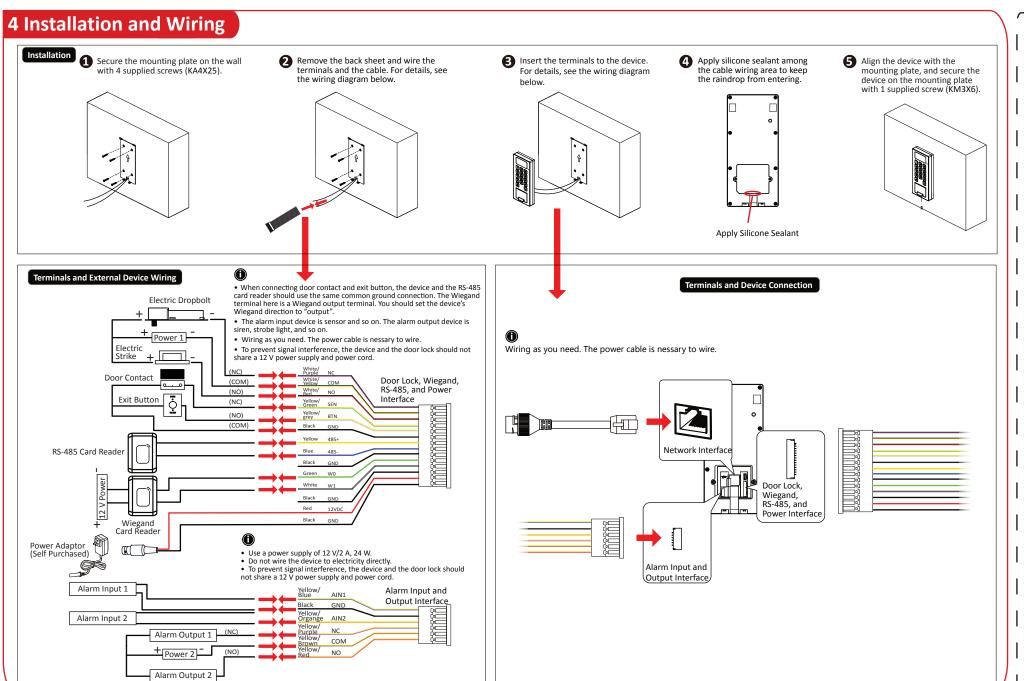
Support outdoor use.

Avoid backlight, direct sunlight, and indirect sunlight. For Better recognition, there should be light source in or near the

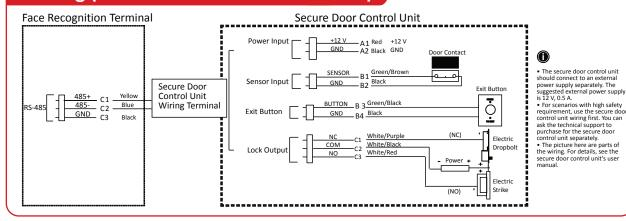
installation environment. The minimum bearing weight of the wall or other places should be 3 times heavier than the device weight.



Direct Sunlight Indirect Sunlight Direct Sunlight Close to Light through Window through Window



5 Wiring (With Secure Door Control Unit)



6 Configuration

Activate via Web

You can activate the device via the web browser. Enter the device default IP address (192.0.0.64) in the address bar of the web browser, and press



- Make sure the device IP address and the computer's should be in the same IP segment.
 Characters containing admin and nimda are not supported to be set as activation password.

STRONG PASSWORD RECOMMENDED-We highly recommend you create a strong password of your own choosing (using a minimum of 8 characters, including upper case letters, lower case letters, numbers, and special characters) in order to increase the security of your product. And we recommend you reset your password regularly, especially in the high security system, resetting the password monthly or weekly can better protect your product. better protect your product.

Manage People on Platform

You can batch import people on platform (client software, etc.) and set the device or the person's

Open Door

You can use the credentials (fingerprint, card, PIN, QR code) to recognize. After recongition completed, the door will be open.

Regulatory Information

FCC Information
Please take attention that changes or modification not expressly approved by the party
responsible for compliance could void the user's authority to operate the equipment. FCC
compliance: This equipment has been tested and found to comply with the limits for a Class
B digital device, pursuant to part 15 of the FCC Rules. These limits are designed to provide
reasonable protection against harmful interference in a residential installation. This equipment generates, uses and can radiate radio frequency energy and, if not installed and used in accordance with the instructions, may cause harmful interference to radio communications. However, there is no guarantee that interference will not occur in a particular installation. If this equipment does cause harmful interference to radio or television reception, which can be determined by turning the equipment off and on, the user is encouraged to try to correct the interference by one or more of the following measures: —Reorient or relocate the receiving antenna.
—Increase the separation between the equipment and receiver.
—Connect the equipment into an outlet on a circuit different from that to which the receiver

Consult the dealer or an experienced radio/TV technician for help.

FCC Conditions This device complies with part 15 of the FCC Rules. Operation is subject to the following two two conditions are the following two conditions are the

 This device may not cause harmful interference.
 This device must accept any interference received, including interference that may cause undesired operation.



This product and - if applicable - the supplied accessories too are marked with "CE" and comply therefore with the applicable harmonized European standards listed under the RE Directive 2014/53/EU, the EMC Directive 2014/30/EU, the RoHS Directive 2011/65/EU.



2006/66/EC (battery directive): This product contains a battery that cannot be disposed of as unsorted municipal waste in the European Union. See the product documentation for specific battery information. The battery is marked with this symbol, which may include lettering to indicate cadmium (Cd), lead (Pb), or mercury (Hg). For proper recycling, return the battery to your supplier or to a designated collection point. For more information see: www.recyclethis.info



2012/19/EU (WEEE directive): Products marked with this symbol cannot be disposed of as unsorted municipal waste in the European Union. For proper recycling, return this product to your local supplier upon the purchase of equivalent new equipment, or dispose of it at designated collection points. For more information see: www.recyclethis.info

4 Warning

In the use of the product, you must be in strict compliance with the electrical safety

regulations of the nation and region. CAUTION: To reduce the risk of fire, replace only with the same type and rating of fuse.

 CAUTION: This equipment is for use only with Hikvision's bracket. Use with other (carts, stands, or carriers) may result in instability causing injury.
 To prevent possible hearing damage, do not listen at high volume levels for long periods. Please use the power adapter, which is provided by normal company. The pow

consumption cannot be less than the required value.

Do not connect several devices to one power adapter as adapter overload may cause overheat or fire hazard

Please make sure that the power has been disconnected before you wire, install or

dismantle the device.

When the product is installed on wall or ceiling, the device shall be firmly fixed.
 If smoke, odors or noise rise from the device, turn off the power at once and unplug the power cable, and then please contact the service center.

 If the product does not work properly, please contact your dealer or the nearest service center. Never attempt to disassemble the device yourself. (We shall not assume any responsibility for problems caused by unauthorized repair or maintenance.)

+ identifies the positive terminal(s) of equipment which is used with, or generates direct current. + identifies the negative terminal(s) of equipment which is used with or generates direct current.

No naked flame sources, such as lighted candles, should be placed on the equipment. The USB port of the equipment is used for connecting to a USB flash drive only. The

ne USB port or the equipment is used for confecting to a USB hash drive only. The serial port of the equipment is used for debugging only.

Burned fingers when handling the fingerprint sensor metal. Wait one-half hour atter switching off before handling the parts.

Install the equipment according to the instructions in this manual.

To prevent injury, this equipment must be securely attached to the floor/wall in accordance with the installation instruations.

Do not dreve the degire or subject it to physical chock, and do not expose it to high

Do not drop the device or subject it to physical shock, and do not expose it to high electromagnetism radiation. Avoid the equipment installation on vibrations surface or places subject to shock (ignorance can cause equipment damage).

Do not place the device in extremely hot (refer to the specification of the device for bot he place the elevate in experiency hot year to the specimatorions, and do not expose i to high electromagnetic radiation.

The device cover for indoor use shall be kept from rain and moisture.

Exposing the equipment to direct sun light, low ventilation or heat source such as heater or radiator is forbidden (ignorance can cause fire danger).

 Do not aim the device at the sun or extra bright places. A blooming or smear may occur otherwise (which is not a malfunction however), and affecting the endurance of sensor at the same time.

 Please use the provided glove when open up the device cover avoid direct contact with the device cover, because the acidic sweat of the fingers may erode the surface coating of the device cover.

Please use a soti and dry cloth when clean inside and outside surfaces of the device cover, do not use alkaline detergents.
Please keep all wrappers atier unpack them for future use. In case of any failure occurred, you need to return the device to the factory with the original wrapper.
Transportation without the original wrapper may result in damage on the device and

lead to additional costs.

Improper use or replacement of the battery may result in hazard of explosion Replace with the same or equivalent type only. Dispose of used batteries according to the instructions provided by the battery

Biometric recognition products are not 100% applicable to anti-spoofing environments.

If you require a higher security level, use multiple authentication modes. Please make sure that the biometric recognition accuracy will be affected by the collected pictures' quality and the light in the environment, which cannot be 100%